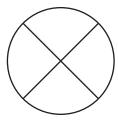

Practice and Homework
Lesson 12.8

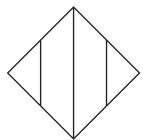
Equal or Unequal Parts

Color the shapes that show unequal shares.

I.



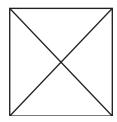








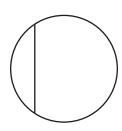
Color the shapes that show equal shares.

2.










Problem Solving (Real



Draw lines to show the parts.

3. 4 equal shares

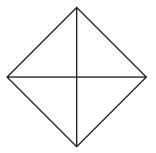


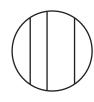
rectangles. Draw two one rectangle to show equal parts. Draw lines on the other rectangle to show unequal parts.


ıal			

Lesson Check (1.G.A.3)

I. Color the shape that shows unequal shares.









Spiral Review (1.MD.C.4)

2. Which food did the most children choose? Circle your answer.

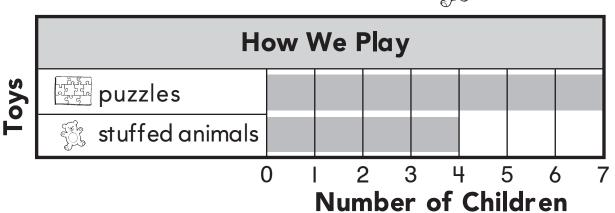
Our	Total		
	eggs	Ш	4
	waffles	Ш	3
	pancakes	1111	6







3. Use the graph. How many children chose ??



____ children

